

NOVOHALL Rotary Sensor Touchless

RFC-4800 Ratiometric Industrial









#### **Special Features**

- Touchless hall technology
- Electrical range up to 360°
- 2 part design, mechanically decoupled
- High protection class IP67, IP68, IP69
- Resolution 12 bit
- Wear-free
- Temperature range -40 °C to +105 °C
- Optimized for use in industrial applications
- Other configurations see separate data sheets

### **Applications**

- Manufacturing Engineering (textile machinery, packaging machinery, sheet metal and wire machinery)
- Automation technology
- Medical Engineering

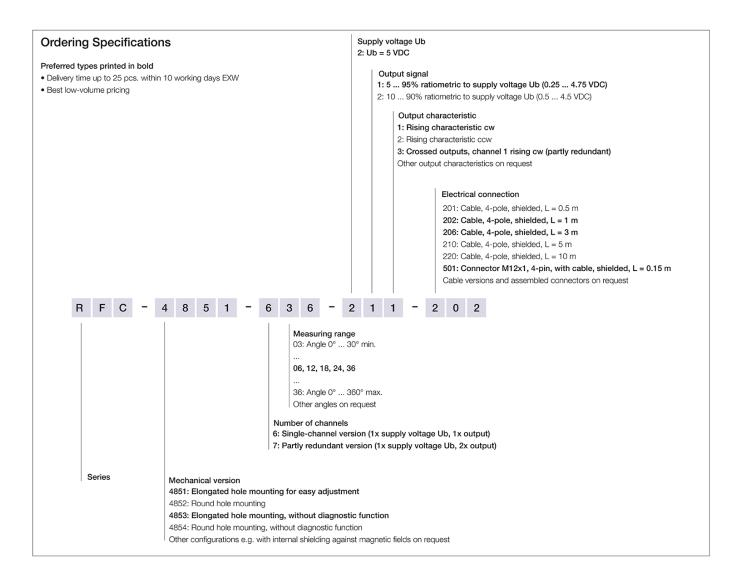
The 2 part design consisting of sensor and magnetic position marker offers great flexibility when mounting. The absence of shaft and bearing makes the assembly much less sensitive to axial and radial application tolerances - separate couplings are obsolete. Measurements can be made transmissively through any non-ferromagnetic material.

The sensor is perfectly suitable for use in harsh environmental conditions through the completely encapsulated electronics.

#### Description Material Housing: high grade, temperature resistant plastic Mounting With 2 pan head screws M4x20 (included in delivery) Fastening torque of mounting 250 Ncm Electrical connection Cable 4x 0.5 mm² (AWG 20), TPE, shielded / Connector M12x1, A-coded with cable L = 0.15 m Mechanical Data Dimensions See dimension drawing Mechanical travel continuous Weight (w/o connection) approx. 50 g



# Ordering Specifications

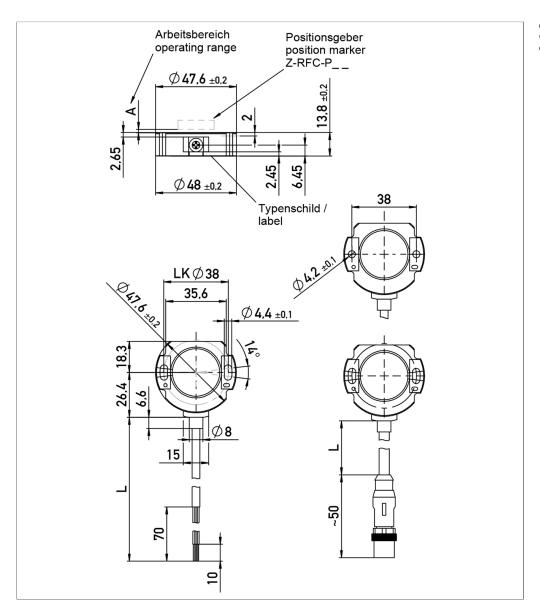


# Accessories included in delivery

• 2x Pan head screws M4x20



# Drawing



CAD data see www.novotechnik.de/en/download/caddata/



When the marking of the position marker is pointing towards the cable, the sensor output is near the electrical center position.



# **Technical Data**

Туре	RFC-482
	Ratiometric
Output signal	ratiometric to supply voltage Ub
	5 95% (0.25 4.75 V)
	10 90% (0.5 4.5 V)
Load	≥ 5 kΩ
Number of channels	1/2
Diagnosis	activated (in case of error, output signal is outside of the plausible signal range)
Update rate	typ. 3.4 kHz
Measuring range	0 30° up to 0 360° in 10°-steps
Independent linearity	≤±0.5 %FS
Resolution	12 bits
Repeatability	typ. ≤ ±0.1°
Hysteresis	typ. < ±0.1°
	Only measuring range 360°: typ. < 0.25° (lower hysteresis on request)
Temperature error	Measuring range 30 170°: typ. ±0.7 %FS, Measuring range ≥ 180°: typ. ±0.35 %FS
Supply voltage Ub	5 VDC (4.5 5.5 VDC)
Current consumption w/o load	typ. 12 mA per channel
Polarity protection	yes (supply lines and outputs)
Short circuit protection	yes (vs. GND and supply voltage)
Insulation resistance (500 VDC)	≥ 10 MΩ
Environmental Data	
Max. operational speed	Mechanically unlimited
Vibration IEC 60068-2-6	20 g, 5 2000 Hz, Amax = 0.75 mm
Shock IEC 60068-2-27	50 g, 6 ms
Protection class DIN EN 60529	IP67 / IP68 / IP69, IP67 (connector M12)
Operating temperature	-40 +105°C, -25 +85°C (connector M12)
Life	Mechanically unlimited
Functional safety	If you need assistance in using our products in safety-related systems, please contact us
MTTF (IEC 60050)	1652 years (one-channel) or 824 years (partly redundant, per channel)
Traceability	Serial number on type labeling: production batch of the sensor assembly and relevant sensor components
Conformity/Approval	CE, UKCA see https://www.novotechnik.de/en/downloads/certificates/declarations-of-conformity-eu/uk
	WEEE see https://www.novotechnik.de/en/downloads/certificates/eu-directive-weee/
EMC Compatibility	
EN 61000-4-2 ESD (contact/air discharge)	4 kV, 8 kV
EN 61000-4-3 Electromagnetic fields (RFI)	10 V/m
EN 61000-4-4 Fast transients (burst)	1 kV
EN 61000-4-6 Cond. disturbances (HF fields	s) 10 V eff.
EN 55016-2-3 Radiated disturbances	Industrial and residential area
-	

FS = Full scale: Signal span according to electrical measuring range

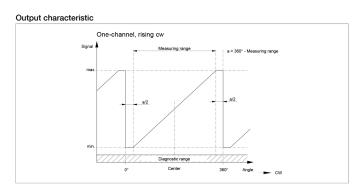
# Connection Assignment

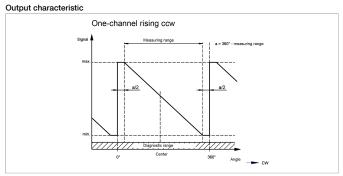
o o i ii i o o ii o i i i i o o i gi ii i i o i i i				
Signal	Cable	Connector	Cable	Connector
	code 2	code 5	code 2	code 5
	Single-channel	Single-channel	Partly redundant	Partly redundant
Supply voltage Ub	GN	Pin 1	GN	Pin 1
GND	BN	Pin 3	BN	Pin 3
Signal output	WH	Pin 2	WH	Pin 2
Signal output 2	=	-	YE	Pin 4
Not assigned	YE	Pin 4	-	-
	Connect cable shielding to	GND		




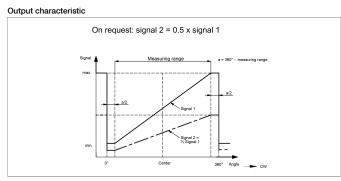


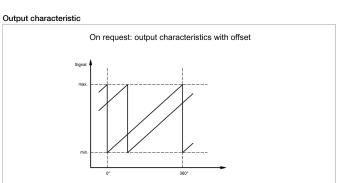
# Technical Data Output Characteristics

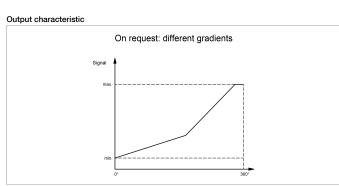


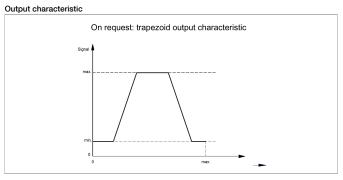


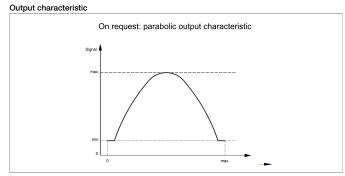






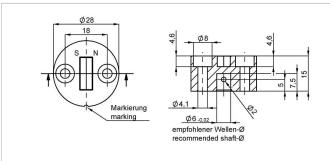












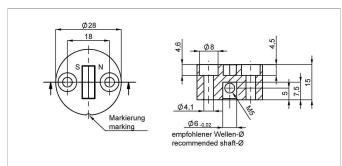
Position marker for frontal fixation with 2 cylinder head screws M4x20 (with screw lock) or with locking pin (both included in delivery).

Material PF Max. permitted ± 3 mm

radial offset

Operating temp. -40 ... +125°C P/N Pack. unit [pcs] 400005661 400056080 25





#### Z-RFC-P08

Position marker for fixation with threaded pin M5 (included in delivery).

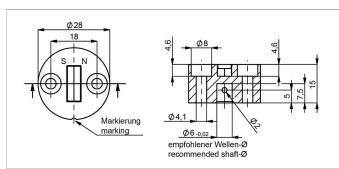
PF

Material Max. permitted ± 3 mm

radial offset

Operating temp. -40 ... +125°C Pack. unit [pcs] P/N 400056070 400056084 25





### Z-RFC-P41

Position marker for frontal fixation with 2 cylinder head screws M4x20 (with screw lock) or with locking pin (both included in delivery).

Material

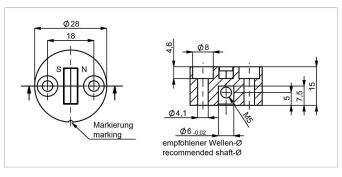
Max. permitted ± 3 mm

radial offset

Operating temp. -40 ... +125°C

P/N Pack. unit [pcs] 400105037 400105038 25





Position marker for frontal fixation with 2 cylinder head screws M4x20 (with screw lock) or with threaded pin M5 (both included in delivery). PF

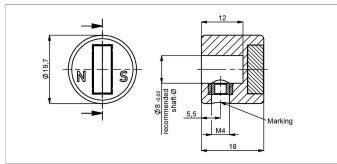
Material Max. permitted

± 3 mm radial offset

Operating temp. -40 ... +125°C P/N Pack. unit [pcs] 400105039







Position marker for fixation with threaded pin M4 (included in delivery)

Caution: For orientation of the output

characteristic please follow the user manual of

the position marker!

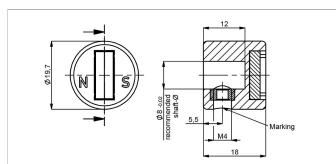
PA6-GF Material Max. permitted ± 3 mm

radial offset

Operating temp. -40 ... +125°C

P/N Pack. unit [pcs] 400056074 400056085 25





#### Z-RFC-P43

Position marker for fixation with threaded pin M4 (included in delivery)

Caution: For orientation of the output

characteristic please follow the user manual of


the position marker!

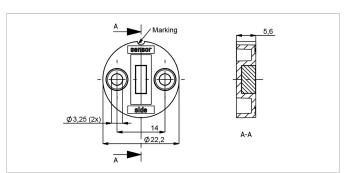
Material PA6-GF Max. permitted ± 3 mm

radial offset

-40 ... +125°C Operating temp.

Pack. unit [pcs] 400105041 400105042 25





#### Z-RFC-P30

Position marker for frontal fixation with 2 cylinder screws M3x8 (included in delivery).

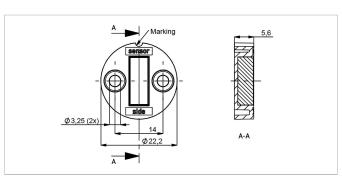
PBT-GF Max. permitted ± 1.5 mm

radial offset

Operating temp. -40 ... +125°C

P/N Pack. unit [pcs] 400056086 400056087





Position marker for frontal fixation with 2 cylinder

screws M3x8 (included in delivery).


PBT-GF Material Max. permitted ± 3 mm

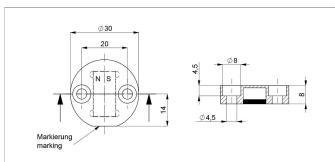
radial offset

Operating temp. -40 ... +125°C

P/N Pack. unit [pcs] 400056088 400056089







### Z-RFC-P22

Position marker for frontal fixation with 2 cylinder head screws M4x20 (with screw lock, included in

Attention: Closed side of position marker faces the active side of sensor.

Material

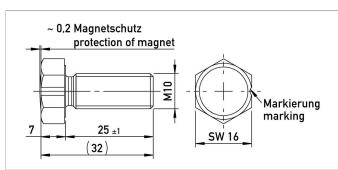
Aluminium, anodized ± 4 mm

Max. permitted radial offset

Operating temp. -40 ... +125°C

P/N Pack. unit [pcs] 400106735





#### Z-RFC-P18

400106736

Screw position marker M10 x 25 mm, similar

DIN 933, magnet potted

Material Aluminium, anodized

25

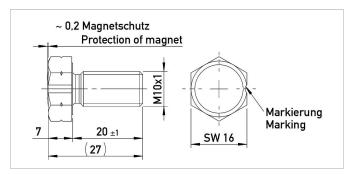
Max. permitted ± 3 mm

radial offset

Operating temp. -40 ... +125°C

P/N Pack. unit [pcs] 400104756 400104757 25





### Z-RFC-P28

Screw position marker M10x1 x 20 mm, similar

DIN 933, magnet potted

Material Aluminium, anodized ± 3 mm

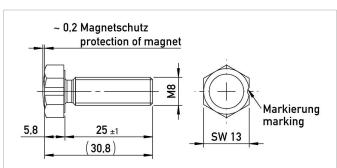
Max. permitted

radial offset

Operating temp. -40 ... +125°C

P/N Pack. unit [pcs] 400108462 400108463 25





Screw position marker M8 x 25 mm, similar DIN 933/ISO 4017, magnet potted Material Aluminium, anodized

Max. permitted ± 1.5 mm

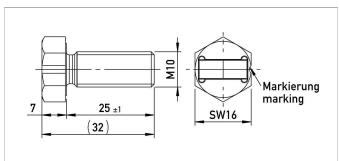
radial offset

Operating temp. -40 ... +125°C P/N Pack. unit [pcs]

400104754 400104755 25







### Z-RFC-P20

Screw position marker M10 x 25 mm, similar

DIN 933

Material Aluminium, anodized

Max. permitted ± 3 r

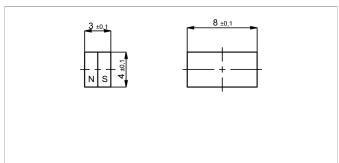
radial offset

Operating temp. -40 ... +125°C

P/N Pack. unit [pcs]

400104758 1 400104759 25





#### Z-RFC-P03

Magnet for direct application onto customer's shaft (see user manual).

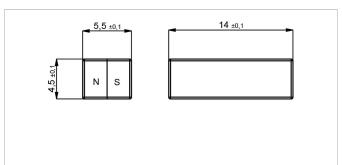
We recommend mounting on non-magnetizable materials, otherwise the specified working distances will vary (e.g. reduction of approx. 20% with axial mounting on a magnetizable shaft).

Max. permitted ± 1.5 mm radial offset

Operating temp. -40 ... +125°C

P/N Pack. unit [pcs]
40005658 1
400056081 50





# Z-RFC-P04

Magnet for direct application onto customer's shaft (see user manual).

We recommend mounting on non-magnetizable materials, otherwise the specified working distances will vary (e.g. reduction of approx. 20% with axial mounting on a magnetizable shaft).

Max. permitted  $\pm$  3 mm


radial offset

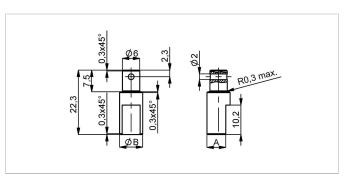
 Operating temp.
 -40 ... +125°C

 P/N
 Pack. unit [pcs]

 400005659
 1

 400056082
 50





# Z-RFC-S01/S02/S03

Shaft adapter for fixation at position marker Z-RFC-P02/P41 with locking pin

Material	SS 1.4305 / /	SS 1.4305 / AISI 303			
P/N	Туре	ØB / A [mm]			
400056206	Z-RFC-S01	6 / 4.5			
400056207	Z-RFC-S02	8 / 6.5			
400056208	Z-RFC-S03	10 / 8.5			



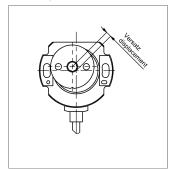
### Working Distances Position Markers [mm] - Single-channel Versions

	Z-RFC-P02 / P04 / P08 Z-RFC-P20 / P23 / P31	Z-RFC-P41 / P43 / P47	Z-RFC-P03 / P30	Z-RFC-P18 / P28	Z-RFC-P19	Z-RFC-P22
RFC-4851	2.3 5	0 2.7	0.7 2.2	0 4.5	0 2.2	4.4 9.2
RFC-4852						
with diagnosis						
RFC-4853	0 4	0 2.7	0 1.5	0 4.5	0 2.2	4.4 9.2
RFC-4854						
w/o diagnosis						

### Working Distances Position Markers [mm] - Redundant Versions

	Z-RFC-P02 / P04 / P08 Z-RFC-P20 / P23 / P31	Z-RFC-P41 / P43 / P47	Z-RFC-P03 / P30	Z-RFC-P18 / P28	Z-RFC-P19	Z-RFC-P22
RFC-4851	1.9 4.5	0 2.3	0.3 1.8	0 4	0 1.7	4 8.8
RFC-4852						
with diagnosis						
RFC-4853	0 4	0 2.3	0 1.5	0 4	0 1.7	4 8.8
RFC-4854						
w/o diagnosis						

### Lateral Magnet Offset



Lateral magnet offset will cause additional linearity error. The angle error, which is caused by radial displacement of sensor and position marker depends on the used position marker or magnet.

## Additional Linearity Error at Radial Displacement - Single-channel Versions

Z-RFC-P02 / P04 / P08 Z-RFC-P20 / P23 / P31	Z-RFC-P41 / P43 / P47	Z-RFC-P03 / P30	Z-RFC-P18 / P28	Z-RFC-P19	Z-RFC-P22
0.5 mm: ±0.4°	0.5 mm: ±0.4°	0.5 mm: ±1.4°	0.5 mm: ±0.7°	0.5 mm: ±1.3°	1.0 mm: ±0.8°
1.0 mm: ±1.1°	1.0 mm: ±1.1°	1.0 mm: ±3.7°	1.0 mm: ±1.3°	1.0 mm: ±2.6°	2.0 mm: ±1.8°
2.0 mm: ±3.5°	2.0 mm: ±3.5°	2.0 mm: -	2.0 mm: ±3.3°	2.0 mm: -	4.0 mm: ±5.4°

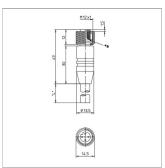
# Additional Linearity Error at Radial Displacement - Redundant Versions

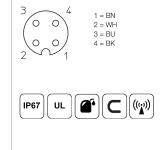
Z-RFC-P02 / P04 / P08	Z-RFC-P41 / P43 / P47	Z-RFC-P03 / P30	Z-RFC-P18 / P28	Z-RFC-P19	Z-RFC-P22
Z-RFC-P20 / P23 / P31					
0.5 mm: ±0.7°	0.5 mm: ±0.7°	0.5 mm: ±2.5°	0.5 mm: ±1.1°	0.5 mm: ±2.3°	1.0 mm: ±1.1°
1.0 mm: ±1.8°	1.0 mm: ±1.8°	1.0 mm: ±6.4°	1.0 mm: ±2°	1.0 mm: ±4.5°	2.0 mm: ±2.4°
2.0 mm: ±5,2°	2.0 mm: ±5.2°	2.0 mm: -	2.0 mm: ±4.6°	2.0 mm: -	4.0 mm: ±6.7°



# Connector System M12







### EEM-33-32/62/97

M12x1 Mating female connector, 4-pin, straight, A-coded, with molded cable, shielded, IP67,

open ended

Lead wires

Plug housing PA

Cable sheath PUR,  $\emptyset = \text{max. 6 mm}$ ,

-25 ... +80°C (moved) -50 ... +80°C (fixed) PP, 0.34 mm<sup>2</sup>

 P/N
 Type
 Length

 400005600
 EEM-33-32
 2 m

 400005609
 EEM-33-62
 5 m

 400005650
 EEM-33-97
 10 m

Protection class IP67 DIN EN 60529

Protection class IP68 DIN EN 60529



Very good Electromagnetic Compatibiliy (EMC) and shield systems



Very good resistance to oils, coolants and lubricants



Suited for applications in dragchains



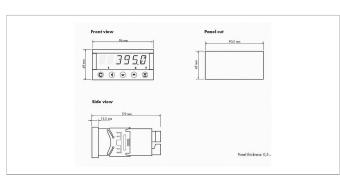
UL - approved





# **Signal Processing**





#### MAP-4000

Multifunctional measuring device with digital display for direct connection of potentiometric and normalized signals.

- Supply voltage 10...30 VDC, 80...250 VDC or AC
- High accuracy up to 0.1%
- Adjustable supply voltage for sensors 5...24 V
- Temperature coefficient 100 ppm/K
- Optional RS 232, RS 485, analog output, limited switch
- Complete data see separate data sheet



# **Connecting Options** on request



#### M12 connector

- Customized lengths
- 3-, 4-, 6- and 8-pole versions
- Protection class IP68
- Ordering codes of standard versions see ordering specifications



#### Molex Mini Fit jr.

- Customized length and lead wires
- 3-, 4- and 6-pole versions
   On request



#### Tyco AMP Super Seal

- Pin- and bushing housing
- Customized lengths
- 3-, 4- and 6-pole versions
- Protection class IP67
- On request



- Molex Mini Fit jr.

   Customized length and lead wires

   3-, 4- and 6-pole versions



### Deutsch DTM 04

- Pin- and bushing housing
  Customized lengths
  3-, 4- and 6-pole versions

- Protection class IP67
- On request



# ITT Cannon Sure Seal connector

- Customized lengths
- 3-, 4- and 6-pole versions
- Protection class IP67





Novotechnik U.S., Inc. 155 Northboro Road

Southborough, MA 01772 Phone 508 485 2244 Fax 508 485 2430 info@novotechnik.com www.novotechnik.com



© Jan 10, 2023