


Transducer Potentiometric

TX2

Pivot Head Mounting up to 300 mm







Special Features

- Outstanding linearity up to ±0.05 %
- Sealed to IP67 suitable for harsh environmental conditions (moisture,oil, dust)
- Very long life up to 50 million movements
- Compact dimensions = Ø 16 mm
- Easy to assemble via low backlash pivot heads with a large angle of freedom (up to ±12.5 degrees)
- Cable or plug connection optional
- For transducers with mounting clamps series TX2, see separate data sheet

Applications

• Mobile working machines (industrial trucks, construction machinery, agricultural and forestry machinery)

High protection class and very compact dimensions characterize this inexpensive transducer. The heavy-duty design together with metal flanges and double sealed actuating rod make the TX2 Series an ideal choice for applications used in adverse environments with dirt, dust and humidity.

Users with mobile applications can especially benefit from the TX2 Series' pivot-head mounting.

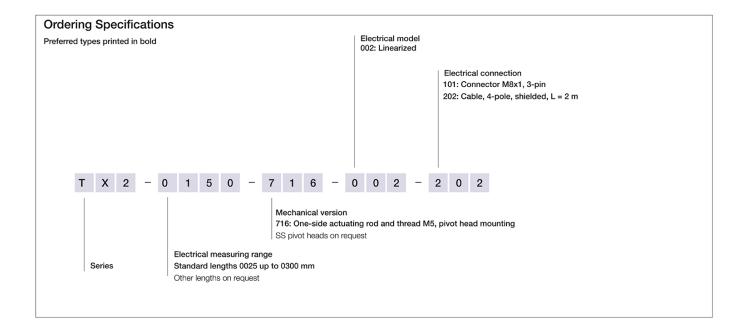
The electrical connection is made by radial plug connector or radial cable.

For transducers with and without return spring and mounting clamps, central thread or flange plates see separate TEX Series data sheets.

Description								
Material	Housing: aluminium, anodized							
	Actuating rod:	Actuating rod: SS 1.4305 / AISI 303, rotatable, external thread M5						
Mounting	Pivot Head Mo	ounting (SS pivot he	eads on request)					
Bearing	Sintered bronz	e bushing						
Resistance element	Conductive pla	astic						
Wiper	Precious meta	l multi-finger wiper						
Electrical connection	Connector M8	x1, 3-pin / Cable 4	x 0.14 mm ² (AWG 2	26), PUR, shielded,	L = 2 m			
Mechanical Data								
Туре	TX2	TX2	TX2	TX2	TX2	TX2	TX2	TX2
	0025	0050	0075	0100	0150	0200	0250	0300
Dimensions	See dimension	n drawing		-				
Length of housing (dim. A ±1 mm)	86 mm	111 mm	136 mm	161 mm	224 mm	274 mm	324 mm	374 mm
Mechanical travel (dim. B ±1 mm)	30 mm	55 mm	80 mm	105 mm	158 mm	208 mm	258 mm	308 mm
Min. distance between pivot heads	136 mm	161 mm	186 mm	211 mm	274 mm	324 mm	374 mm	424 mm
(dim. C, nominal)								
Weight (cable/connector version)	120/100 g	156/110 g	160/120 g	177/130 g	190/150 g	225/163 g	250/190 g	270/205 g
Operating force, horizontal	≤ 5 N (at RT 20°C)							
Operating force, vertical	≤ 5 N (at RT 20°C)							
Initial operating force	max. 15 N *							
	*) Initial operati	ing force is depend	ent on ambient tem	nerature and inacti	ve time			

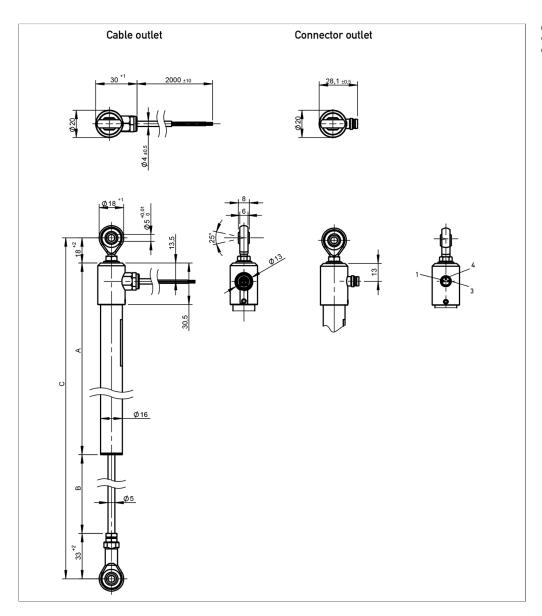


Ordering Specifications





Drawing



CAD data see www.novotechnik.de/en/download/caddata/



Technical Data

Туре	TX2	TX2	TX2	TX2	TX2	TX2	TX2	TX2
	0025	0050	0075	0100	0150	0200	0250	0300
Electrical measuring range	0 27 mm	0 52 mm	0 77 mm	0 102 mm	0 155 mm	0 205 mm	0 255 mm	0 305 mm
Defined electr. measuring range	0 25 mm	0 50 mm	0 75 mm	0 100 mm	0 150 mm	0 200 mm	0 250 mm	0 300 mm
Output	Voltage divider							
Resistance value	1 kΩ	2 kΩ	3 kΩ	4 kΩ	6 kΩ	8 kΩ	10 kΩ	12 kΩ
Resistance tolerance	± 20 %							
Independent linearity	≤ ±0.2 %FS	≤ ±0.1 %FS	≤ ±0.1 %FS	≤ ±0.1 %FS	≤ ±0.05 %FS	≤ ±0.05 %FS	≤ ±0.05 %FS	≤ ±0.05 %FS
Repeatability	≤ ±0.01 mm							
Recommended operating wiper current	≤ 1 µA							
Max. wiper current in case of malfunction	10 mA							
Max. permissible supply voltage Ub	42 VDC							
Effective temp. coefficient of	typ. 5 ppm/K							
the output-to-applied voltage ratio								
Insulation resistance (500 VDC)	≥ 10 MΩ	≥ 10 MΩ						
Dielectric strength (500 VAC, 50 Hz)	≤ 100 µA	≤ 100 µA						
Environmental Data								
Max. operational speed	5 m/s							
Vibration IEC 60068-2-6	<u> </u>	20 g, 5 2000 Hz, Amax = 0.75 mm						
Shock IEC 60068-2-27	50 g, 6 ms							
Protection class DIN EN 60529	IP67 **							
Operating temperature	-40 +85°C (connector M8), -20 +100°C (Cable)							
Operating humidity	0 95 % R.H. (no condensation)							
Life	typ. > 50 Mio. r	novements			,			
	**) Use mating connector with protection class IP67 or higher. Protection class was determined according to the standard in new condition. Durability							
	of actuating rod seal is dependent upon both application environment and operating cycles. Read manual instructions prior to starting application							
	equipment.							
Functional safety	If you need assistance in using our products in safety-related systems, please contact us							
Traceability	Serial number on type labeling: production batch of the sensor assembly and relevant sensor components							
Conformity/Approval	CE, UKCA see https://www.novotechnik.de/en/downloads/certificates/declarations-of-conformity-eu/uk							
	WEEE see https://www.novotechnik.de/en/downloads/certificates/eu-directive-weee/							

Important:

All values specified in this data sheet for linearity, lifetime and temperature coefficient are only valid for a sensor used as a voltage divider with virtually no load applied to the wiper (le $\leq 1 \mu A$).

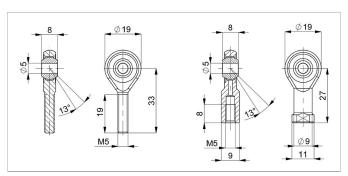
Outliedton Assignment		
Signal	Connector	Cable
	code 101	code 202
Connection 1	Pin 1	BN
Connection 4 Signal output	Pin 4	WH
Connection 3	Pin 3	GN
	The signal output slope on pin 2 (or black wire) is	rising while extending the rod with "+" of the power supply at pin 3 (or red wire) and falling with power
	supply "+" at pin 1 (or brown wire).	





Sensor Mounting





Z-G-04

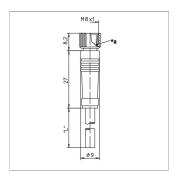
Conversion kit for series TEX and TX2: SS version with 2 pivot heads.

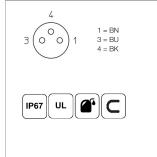
P/N	Pack. unit [pcs]
400108552	2



Connector System M8







EEM-33-64/66/68

M8x1 Mating female connector, 3-pin, straight, with molded cable, not shielded, IP67, open ended

Plug housing

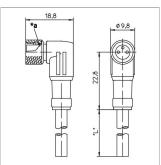
Cable sheath PUR, Ø = max. 6 mm,

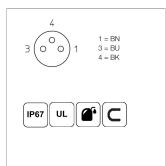
-40 ... +90°C

Lead wires PP. 0.34 mm² Туре

P/N Length 400005617 EEM-33-64 2 m 400005619 EEM-33-66 5 m 400005643 EEM-33-68 10 m







EEM-33-65/67/69

M8x1 Mating female connector, 3-pin, angled, with molded cable, not shielded, IP67,

open ended

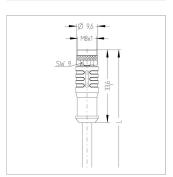
Plug housing

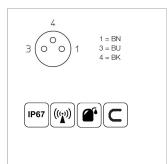
Cable sheath PUR, Ø = max. 6 mm, -40 ... +90°C

PP, 0.34 mm² Lead wires

P/N Type Length 400005618 EEM-33-65 2 m 400005620 EEM-33-67 5 m 400005644 EEM-33-69 10 m







EEM-33-56/58/60

M8x1 Mating female connector, 3-pin, straight, with molded cable, shielded, IP67, open ended

Plug housing TPU

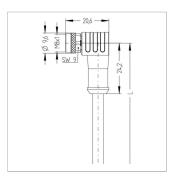
PUR, Ø = max. 6 mm, Cable sheath -40 ... +90°C

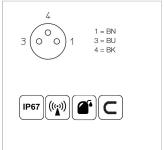
PP, 3x 0.34 mm^{2*} Lead wires

Туре Length

P/N 400005602 EEM-33-56 2 m 400005604 EEM-33-58 5 m 400005606 FFM-33-60 10 m







EEM-33-57/59/61

M8x1 Mating female connector, 3-pin, angled, with molded cable, shielded, IP67, open ended TPU

Plug housing

Cable sheath PUR, Ø = max. 6 mm, -40 ... +90°C

PP, 3x 0.34 mm^{2*} Lead wires

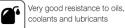
	,	
P/N	Туре	Length
400005603	EEM-33-57	2 m
400005605	EEM-33-59	5 m
400005607	EEM-33-61	10 m







Very good Electromagnetic Compatibiliy (EMC) and shield systems



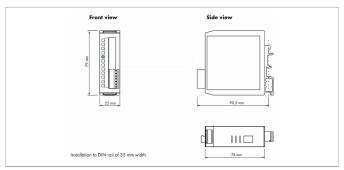






Signal Processing

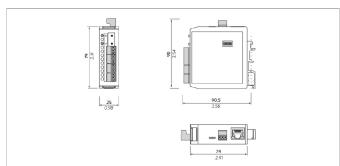




Cost-efficient signal conditioner with fixed output range, voltage or current output. Not adjustable. Detailed data see separate data sheet.

P/N	Туре	Output
400054220	MUP-080-1	111 0 10 V
400054221	MUP-080-1	113 4 20 mA



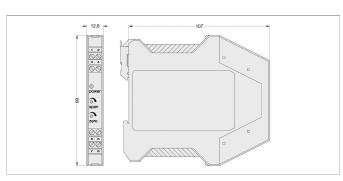


MUP-410

Signal conditioner with simple teach-in function to adapt start and end point. Switchable current or voltage outputs. With galvanic isolation. Detailed data see separate data sheet.

P/N	Type	Output
400108799	MUP-410-11	4 20 mA,
		0 10 V,
		0 2/5 V,
		± 10 V,
		0 5/20 mA

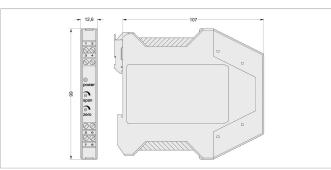




Signal conditioner in compact size with voltage or current output, adjustable zero and span. Detailed data see separate data sheet.

P/N	Type	Output
400054010	MUP-110-0	0 20 mA
400054011	MUP-110-1	0 10 V
400054014	MUP-110-4	4 20 mA





Signal conditioner in compact size with voltage or current output, adjustable zero and span. With galvanic isolation.

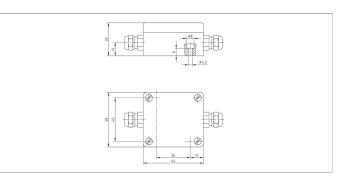
Detailed data see separate data sheet.

P/N	Type	Output
400054060	MUP-160-0	0 20 mA
400054061	MUP-160-1	0 10 V
400054064	MUP-160-4	4 20 mA



Signal Processing



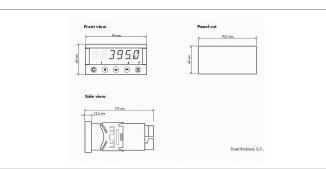


MUK-350

Signal conditioner inside robust housing, even for outside use. Zero point and span adjustable. Detailed data see separate data sheet.

P/N	Туре	Output
400054171	MUK-350-0	0 20 mA
400054172	MUK-350-1	0 10 V
400054173	MUK-350-4	4 20 mA
400054174	MUK-350-6	± 10 V





MAP-4000

Multifunctional measuring device with digital display for direct connection of potentiometric and normalized signals.

- \bullet Supply voltage 10...30 VDC, 80...250 VDC or AC
- High accuracy up to 0.1%
- Adjustable supply voltage for sensors 5...24 V
- Temperature coefficient 100 ppm/K
- Optional RS 232, RS 485, analog output, limited switch
- Complete data see separate data sheet



Product Models by request



Product variant TX2 with bellows

Version with bellows to protect the actuating rod from contamination in environments heavily exposed to media

• By request (with minimum order quantity)



Novotechnik U.S., Inc. 155 Northboro Road

Southborough, MA 01772 Phone 508 485 2244 Fax 508 485 2430 info@novotechnik.com www.novotechnik.com



© Jun 29, 2023