


NOVOSTRICTIVE Transducer Touchless

TM1
Screw flange
CAN SAE J1939
Mobile Applications









# **Special Features**

- For integration in pneumatic and hydraulic cylinders
- Touchless magnetostrictive measurement technology
- Operating pressure up to 350 bar, peaks up to 450 bar
- Ring-shaped position marker does not contact sensor
- Unlimited mechanical life
- No velocity limit for position marker
- Absolute output
- Outstanding accuracy performance up to 0.04 %
- Wide range of supply voltage
- Optimized for use in mobile applications with highest EMC requirements such as ISO pulses and high interferences to ISO 11452, exceeds E1 requirements
- Other configurations see separate data sheets

# **Applications**

Hydraulic or pneumatic cylinders in

- Agricultural and forestry machinery
- Construction machines
- Vehicles with loading and unloading devices
- Vehicles with extension arms

The absolute position transducer can be used directly in-cylinder and thus enables a compact and cost-effective position measurement. The sensor consists of a stainless steel flange welded to a pressure tight rod and can therefore be used in harsh environments.

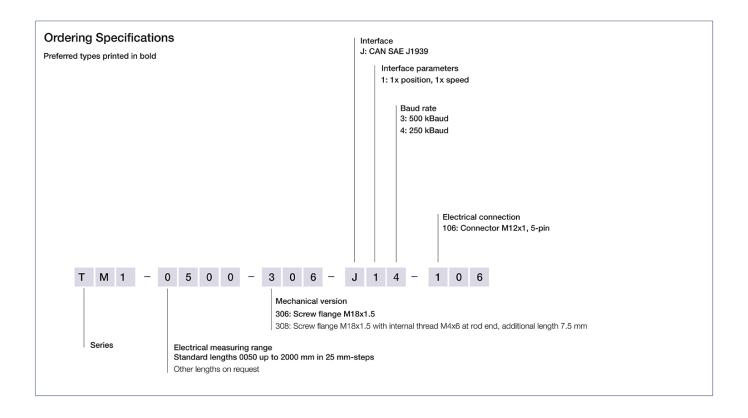
The magnetostrictive measuring technology offers excellent accuracy for measuring lengths up to 2000 mm.

The passive ring-shaped position marker allows a mechanically decoupled measurement.

Description	
Material	Flange: SS 1.4307 / AISI 304L
	Flange cover: AlSiMgBi
	Rod: SS 1.4571 / AISI 316Ti
	Sealing: O-ring NBR 90 SH A
Mounting	Screwed into cylinder via bushing M18x1.5 for screw plug hole per ISO 6149
Electrical connection	Connector M12x1, A-coded
Mechanical Data	
Dimensions	See dimension drawing

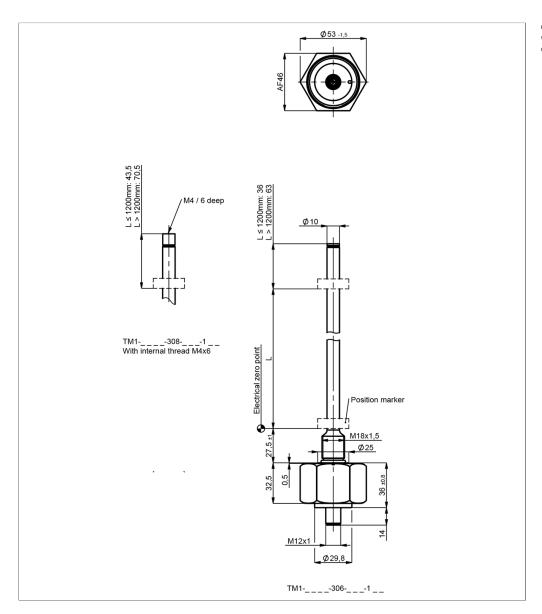


# Ordering Specifications





# Drawing



CAD data see www.novotechnik.de/en/download/caddata/



# **Technical Data**

Туре	TM1306-J -106	
.36-	CAN SAE J1939	
Measured variables	Position, speed and temperature	
Electrical measuring range (dim. L)	0 50 mm up to 0 2000 mm	
Measuring range speed	25 1000 mm/s	
Protocol	CAN SAE J1939	
Programmable parameters	Offset position, averaging, baud rate, transmit mode, transmit cycle, source address	
Node ID	128 247 (dynamic address claiming)	
Baud rate	250, 500 kBaud	
Update rate (output)	1 kHz (internal measuring rate 0.5 kHz)	
Resolution position	SOJ mm	
Resolution speed	2 mm/s	
Absolute linearity	≤±0.04 %FS (min. 300 µm)	
Tolerance of electr. zero point	±1 mm	
Repeatability	≤±0.1 mm	
Hysteresis	≤±0.1 mm	
Temperature error	≤ ±15 ppm/K (min. 0.01 mm/K)	
Supply voltage Ub	12/24 VDC (8 34 VDC)	
Supply voltage ob	12/24 VDC (6 34 VDC) ≤ 10% Ub	
Power drain w/o load	< 1.5 W	
Overvoltage protection	40 VDC (6 s)	
Polarity protection	yes (supply lines and outputs)	
Short circuit protection	yes (all outputs vs. GND and supply voltage)	
Insulation resistance (500 VDC)	≥ 10 MΩ	
Bus termination internal	w/o (internal load resistance 120 Ω on request)	
Environmental Data	Machagiagh, unlimited	
Max. operational speed	Mechanically unlimited	
Vibration IEC 60068-2-6	20 g, 10 2000 Hz, Amax = 0.75 mm	
Shock IEC 60068-2-27	100 g, 11 ms (single hit)	
Protection class DIN EN 60529	IP67	
Operating temperature	-40 +105°C	
Operating humidity	0 95 % R.H. (no condensation)	
Working pressure	≤ 950 bar	
Pressure peaks	≤ 450 bar	
Burst pressure	> 700 bar	
Life	Mechanically unlimited	
Functional safety	If you need assistance in using our products in safety-related systems, please contact us	
MTTF (IEC 60050)	391 years	
Traceability	Serial number on type labeling: production batch of the sensor assembly and relevant sensor components	
EMC Compatibility		
ISO 10605 ESD (Handling/Component)	8 kV / 15 kV	
ISO 11452-2 Radiated HF-fields	100 V/m	
ISO 11452-4 BCI (Bulk current injection)	200 mA	
CISPR 25 Radiated emission	Level 4	
ISO 7637-2 Transient Emissions	Level 1/2	
ISO 7637-2 Pulses on supply lines	(1, 2a, 2b, 3a, 3b) Level 4	
ISO 7637-3 Pulses on output lines	(3a, 3b) Fast Level 2	
ISO 16750 Pulses on supply lines	Starting profile Level 4 @12 V / Level 3 @24 V, Load dump A +200 V	
EN 13309 Construction machinery		
ISO 14982 Agricult./forestry machines		
Emission/Immunity	Exceeds E1 requirements	
	The EMC measurements are conducted in a reference cylinder. The EMC properties can deviate when using different cylinders.	

FS = Full scale: Signal span according to electrical measuring range



Connection Assignment

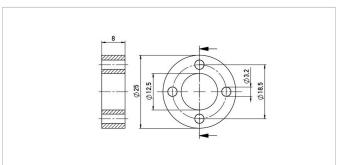
Connection 7 Congriment		
Signal	Connector	
	code 106	
Supply voltage Ub	Pin 2	
GND	Pin 3	
CAN_H	Pin 4	
CAN_L	Pin 5	
Not assigned	Pin 1	





# **Position Markers**





Ring position marker for fixation with screws M3

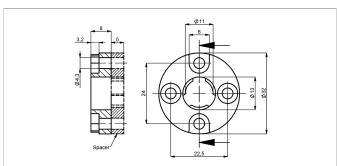
Material PA6-GF Weight approx. 12 g Operating temp. -40 ... +100°C Surface pressure max. 40 N/mm² Fastening torque max. 100 Ncm

of mounting

P/N Pack. unit [pcs]

400005697





# Z-TH1-P19

## Z-TH1-PD19 With spacer

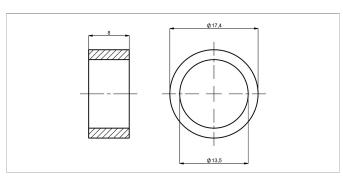
Ring position marker for fixation with screws M4,

optionally with or without spacer

PA6-GF, Spacer: POM-GF Material Weight approx. 14 g Operating temp. -40 ... +100°C Surface pressure max. 40 N/mm² Fastening torque max. 100 Ncm

Pack. unit P/N Spacer [pcs] 400005698 400107117 incl.





# Z-TH1-P30

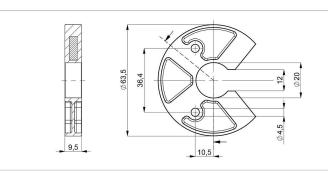
Ring position marker for mounting via lock

washer and retaining ring

Material NdFeB bonded (EP) Weight approx. 5 g Operating temp. -40 ... +100°C Surface pressure max. 10 N/mm² P/N Pack. unit [pcs]

400106139





U-shaped position marker for fixation with M4 screws

Caution: for dimension of electrical zero point please follow the user manual!

PA6-GF Operating temp. -40 ... +105°C Surface pressure max. 40 N/mm² Fastening torque max. 100 Ncm

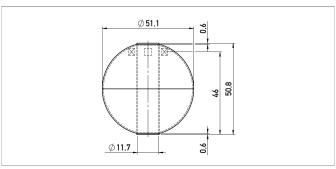
of mounting

Pack. unit [pcs] 400105076



# **Position Markers**





# Z-TH1-P32

Ball-type floating position marker SS 1.4571 / AISI 316Ti Material

Weight approx. 42 g Operating temp. -40 ... +100°C Compression ≤ 40 bar

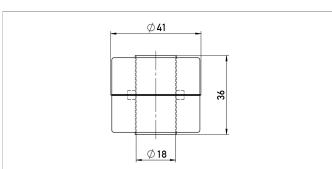
strength

720 kg/m<sup>3</sup> Density Immersion depth 36.7 mm

in water

P/N Pack. unit [pcs] 400105703





## Z-TH1-P21

Cylinder floating position marker SS 1.4404 / AISI 316L Material Weight approx. 20 g

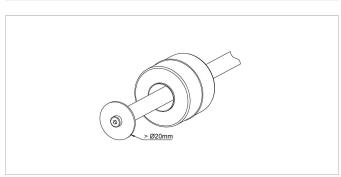
Operating temp. -40 ... +100°C Compression ≤ 8 bar strength

740 kg/m<sup>3</sup> Density Immersion depth approx. 26.6 mm

in water

P/N Pack. unit [pcs]

400056044



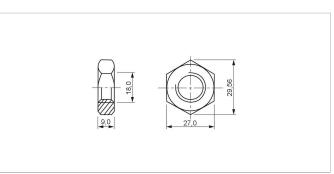
# Floating Position Marker - Installation

Recommendation

When using floating position markers, we recommend to secure the marker against loss with a washer at the rod end.

For this purpose, a sensor version with inner thread at the rod end is required (s. ordering code).





# Z-TH1-M01

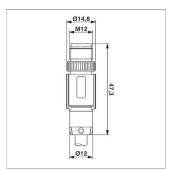
Lock nut ISO 8675, M18x1.5-A2

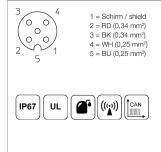
P/N	Pack. unit [pcs]
400056090	1



# Connector System M12







# EEM-33-49/50/51

M12x1 Mating female connector, 5-pin, straight, A-coded, with molded cable, IP67, shielded (shield on knurl), open ended Plug housing TPU

Piug nousing TPU

Cable sheath PUR,  $\emptyset = 6.7$  mm,  $-25 \dots +90^{\circ}\text{C (socket)}$   $-20 \dots +80^{\circ}\text{C (cable)}$ 

 Lead wires
 PE, 2x0.25 mm²+2x0.34 mm²

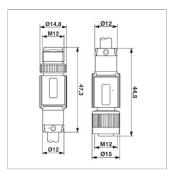
 P/N
 Type
 Length

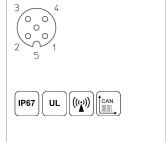
 400106368
 EEM-33-49
 2 m

 400106371
 EEM-33-50
 5 m

 400106372
 EEM-33-51
 10 m







## EEM-33-52

M12x1 Mating female/male connector, 5-pin, straight, A-coded, with molded cable, IP67, shielded (shield on knurl), CAN-Bus Plua housina PUR

Plug housing PUR Cable sheath PUR,

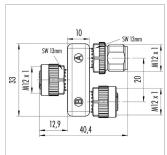
sheath PUR,  $\emptyset$  = 6.7 mm, -25 ... +90°C (plug/socket) -20 ... +80°C (cable)

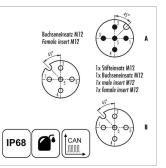
 Lead wires
 PE, 2x0.25 mm²+2x0.34 mm²

 P/N
 Type
 Length

 400106373
 EEM-33-52
 5 m







## EEM-33-45

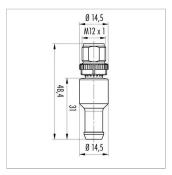
M12x1 splitter / T-connector, 5-pin, A-coded, IP68,1:1 connection, female - male - female, CAN-Bus

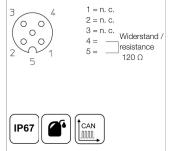
 Plug housing
 PUR, -25 ... +85°C

 P/N
 Type

 400056145
 EEM-33-45







## EM 22 47

M12x1 terminating resistor, 5-pin, A-coded, IP67, 120  $\Omega$  resistance, CAN-Bus

Plug housing PUR, -25 ... +85°C

P/N Type

400056147 EEM-33-47



Protection class IP68 DIN EN 60529



Very good Electromagnetic Compatibiliy (EMC) and shield



Very good resistance to oils, coolants and lubricants



Suited for applications in dragchains



UL - approved



Page 8

IP68



Novotechnik U.S., Inc. 155 Northboro Road

Southborough, MA 01772 Phone 508 485 2244 Fax 508 485 2430 info@novotechnik.com www.novotechnik.com



© Jul 18, 2022