

NOVOTURN Multiturn Sensor Non-contacting

RSM-2800 Voltage Industrial









Special Features

- Non-contacting, magnetic
- Long life
- Measuring range 720° up to 5760° in 360°-steps (2 to 16 turns)
- True-Power-On system: counts turns even when not powered. Patented non-volatile technology does not require gears or batteries
- Available with push-on coupling or marked shaft
- Easy mounting
- Protection class IP54 up to IP67
- One or multi-channel versions
- Resolution 16 bits
- \bullet Linearity up to ±0,03 %
- Other configurations see separate data sheets

Applications

- Mechanical engineering
- Mobile machinery
- Driveline or steering systems
- Wire-actuated encoders
- Gate drives
- Motor sports

Multiturn sensors that use the GMR technology (giant magneto resistance), provide absolute position values, do not require any reference signals and need no power supply or buffer battery for detecting the revolutions. The fact that rotations are detected even unpowered and the sensor does not lose its position information during a power failure, makes the RSM-2800 with its diameter of only 28 mm an extremely compact real True-Power-On rotary sensor.

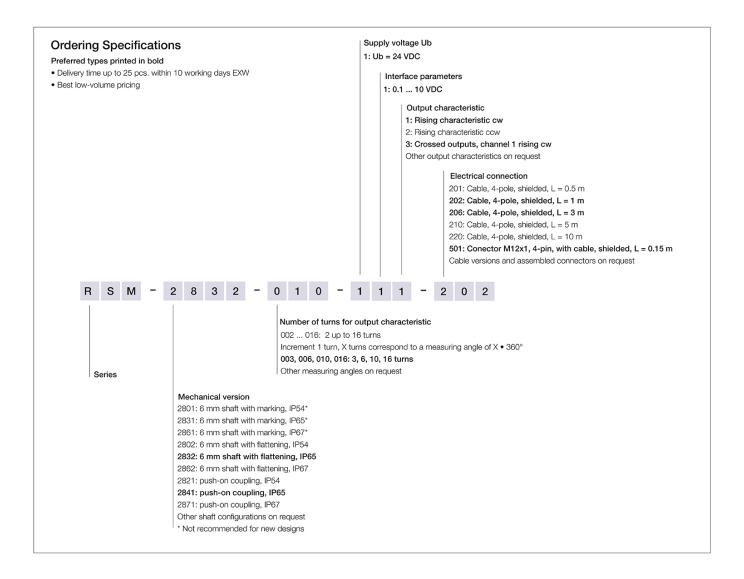
The sensor operates magnetically and thus contactless allowing an extremely long life.

The sensor is able to detect angular positions over 2 to 16 revolutions with a high resolution of 16 bits.

Description					
Material	Housing: high grade, temperature resistant plastic PPS-GF40/SF50				
	Shaft: SS X8CrNiS18-9 1.4305 / AISI 303				
Mounting	With 2 screws M4 and washers				
Fastening torque of mounting	max. 180 Ncm				
Bearing	Sintered bronze bushing				
Electrical connection	Cable 4x 0.5 mm² (AWG 20), TPE, shielded / Connector M12x1, A-coded with cable L = 0.15 m				
Mechanical Data					
Dimensions	See dimension drawing				
Mechanical travel	360° continuous				
	CCC COMMINGOR				
Permitted shaft load	20 N (axial / radial)				
Permitted shaft load					

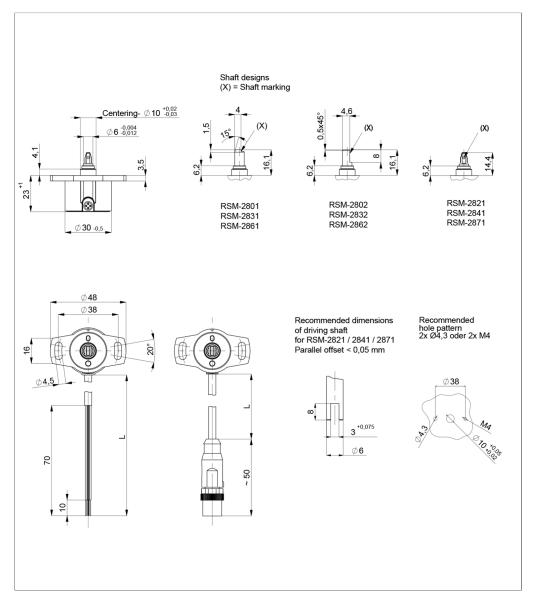


Ordering Specifications





Drawing



CAD data see www.novotechnik.de/en/download/caddata/



When the marking of the shaft is pointing towards the electrical outlet, the sensor output is located on an integer turn position.



Technical Data

Туре	RSM-2811				
Output signal	0.1 10 V				
Load / burden	≥ 10 kΩ				
Number of channels	1/2				
Start-up time	typ. 10 ms				
Response time	max. 2 ms				
Measuring range	0 720° up to 0 5760° in 360°-steps				
Independent linearity	2 turns: typ. ≤ ±0.25 %FS, max. ≤ ±0.35 %FS				
	3 turns: typ. ≤ ±0.167 %FS, max. ≤ ±0.267 %FS				
	6 turns: typ. ≤ ±0.083 %FS, max. ≤ ±0.183 %FS				
	10 turns: typ. ≤ ±0.05 %FS, max. ≤ ±0.15 %FS				
	16 turns: typ. ≤ ±0.031 %FS, max. ≤ ±0.131 %FS				
Resolution	16 bits				
Repeatability	≤ ±0.5°				
Hysteresis	≤±1°				
Temperature error	±0.31 %FS				
Supply voltage Ub	24 VDC (18 30 VDC)				
Current consumption w/o load	typ. 30 mA				
Polarity protection	yes (supply lines and outputs)				
Short circuit protection	yes (vs. GND and supply voltage)				
Insulation resistance (500 VDC)	≥ 10 MΩ				
Environmental Data					
Max. operational speed	800 rpm				
Vibration IEC 60068-2-6	20 g, 5 2000 Hz, Amax = 0.75 mm				
Shock IEC 60068-2-27	50 g, 6 ms				
Protection class DIN EN 60529	IP54 / IP65 / IP67				
Operating temperature	-40 +85°C				
	-25 +85°C (connector M12)				
Insensitivity to magnetic DC fields	< 15 mT				
Life	> 50 Mio. movements (mechanically)				
MTTF (IEC 60050)	184 years (per channel)				
EMC Compatibility					
EN 61000-4-2 ESD (contact/air discharge)	4 kV, 8 kV				
EN 61000-4-3 Electromagnetic fields (RFI)	10 V/m				
EN 61000-4-4 Fast transients (burst)	1 kV				
EN 61000-4-6 Cond. disturbances (HF field	· · · · · · · · · · · · · · · · · · ·				
EN 61000-4-8 Magnetic fields	30 A/m				
EN 55011 Noise radiation	Class B				

Connection Assignment

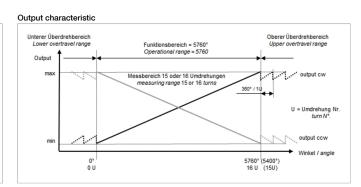
Connection Assignment					
Signal	Cable	Connector	Cable	Connector	
	code 2	code 5	code 2	code 5	
	one-channel	one-channel	two-channel	two-channel	
Supply voltage Ub	GN	Pin 1	GN	Pin 1	
GND	BN	Pin 3	BN	Pin 3	
Signal output 1	WH	Pin 2	WH	Pin 2	
Signal output 2	-	-	YE	Pin 4	
Do not connect / not assigned	YE	Pin 4	-	-	
	Connect cable shielding t	o GND			





Technical Data Output Characteristics

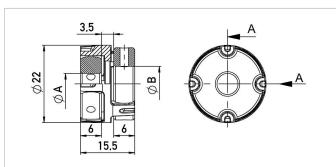
Output characteristic Unterer Überdrehbereich Lower overtrawel range Output Messbereich | Funktionsbereich = 5760* Operational range = 9760* Output Messbereich | measuring range 2.14 Umdrehungen | /2.14 lums output cw U = Umdrehung Nr. burn Nr. voutput ccw Winkel | angle 2.14 und | 150





Sensor Mounting





Z-106-G-

Backlash-free, double cardanic shaft coupling for $\varnothing 6$ mm to $\varnothing 6$ mm, $\varnothing 6.35$ mm or $\varnothing 10$ mm, mounting via 2 threaded pins with internal

hexagon

 $\begin{array}{ll} \mbox{Material} & \mbox{Aluminium, PEEK} \\ \mbox{Operating temp.} & -40 \dots +160 ^{\circ} \mbox{C} \\ \mbox{Transferable} & \leq 1 \mbox{ Nm} \end{array}$

torque

 Displacement
 rad. ≤ 0.1 mm, angl. ≤ 0.45°

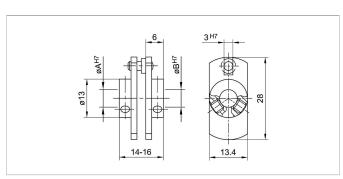
 P/N
 Type
 ØA / ØB [mm]

 400103910
 Z-106-G-6
 6 / 6

 400103912
 Z-106-G-6,35
 6 / 6.35

 400103913
 Z-106-G-10
 6 / 10





Z-104-G-6

Fork coupling with low backlash for Ø6 mm. Mounting with 2 cylinder head screws M3 with internal hexagon.

Angle screwdriver DIN 911 AF 1.5 included in

delivery.

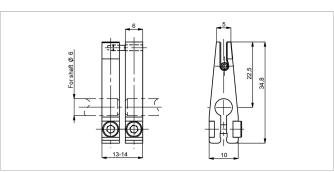
Material SS, ground driving pin

Displacement ≤ 1 mm

 P/N
 Type
 ØA / ØB [mm]

 400005690
 Z-104-G-6
 6 / 6





Z-105-G-6

Backlash-free fork coupling for Ø6 mm. Mounting with 1 cylinder head screw M3 with internal hexagon.

Angle screwdriver DIN 911 AF 2.5 included in

delivery. Material

Aluminium, anodized (black)

Driving pin and spring hardened

Transferable ≤ 5 Ncm

torque

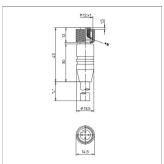
Displacement ≤ 1 mm

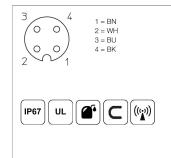
P/N Type 400005691 Z-105-G-6



Connector System M12







EEM-33-32/62/97

M12x1 Mating female connector, 4-pin, straight, A-coded, with molded cable, shielded, IP67,

open ended

Lead wires

Plug housing PA

Cable sheath PUR, $\emptyset = \text{max. 6 mm}$,

-25 ... +80°C (moved) -50 ... +80°C (fixed) PP, 0.34 mm²

 P/N
 Type
 Length

 400005600
 EEM-33-32
 2 m

 400005609
 EEM-33-62
 5 m

 400005650
 EEM-33-97
 10 m

IP67 Protection class IP67 DIN EN 60529





Very good Electromagnetic Compatibiliy (EMC) and shield systems



Very good resistance to oils, coolants and lubricants



Suited for applications in dragchains



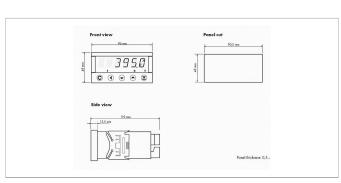
UL - approved





Signal Processing





MAP-4000

Multifunctional measuring device with digital display for direct connection of potentiometric and normalized signals.

- Supply voltage 10...30 VDC, 80...250 VDC or AC
- High accuracy up to 0.1%
- Adjustable supply voltage for sensors 5...24 V
- Temperature coefficient 100 ppm/K
- Optional RS 232, RS 485, analog output, limited switch
- Complete data see separate data sheet



Connecting Options on request



M12 connector

- Customized lengths
- 3-, 4-, 6- and 8-pole versions
- Protection class IP68
- Ordering codes of standard versions see ordering specifications



Molex Mini Fit jr.

- Customized length and lead wires
- 3-, 4- and 6-pole versions
 On request



Tyco AMP Super Seal

- Pin- and bushing housing
- Customized lengths
- 3-, 4- and 6-pole versions
- Protection class IP67
- On request



- Molex Mini Fit jr.

 Customized length and lead wires

 3-, 4- and 6-pole versions



Deutsch DTM 04

- Pin- and bushing housing
 Customized lengths
 3-, 4- and 6-pole versions

- Protection class IP67
- On request



ITT Cannon Sure Seal connector

- Customized lengths
- 3-, 4- and 6-pole versions Protection class IP67
- On request





Novotechnik U.S., Inc. 155 Northboro Road

Southborough, MA 01772 Phone 508 485 2244 Fax 508 485 2430 info@novotechnik.com www.novotechnik.com



© Mar 23, 2020